

Nicholasville Water Department

Water Quality Report for January 1-December 31, 2023

Manager: 517 N. Main Street Phone:

5:00 PM

Nicholasville, KY 40356

Meetings: City Hall

CCR Contact:

Scott House 859-885-6974

KY0570315

Scott House

Water - Essential for Life

Meeting Dates and Time: Every Other Monday Phone:

859-885-6974

This report is designed to inform the public about the quality of water and services provided on a daily basis. Our commitment is to provide our customers with a safe, clean, and reliable supply of drinking water. We want to assure that we will continue to monitor, improve, and protect the water system and deliver a high quality product. Water is the most indispensable product in every home and we ask everyone to be conservative and help us in our efforts to protect the water source and the water system. This report will not be mailed, but is available upon request by calling 859-885-6974.

We are pleased to present this Annual Waster Quality Report. The main source of water for Nicholasville customers is surface water from the Kentucky River (Pool #8). This report is designed to inform the public about the quality of the water and services provided on a daily basis. Our commitment is to provide our customers with a safe, clean, and reliable supply of drinking water. The following is a summary of the systems susceptibility to contamination, which is part of the complete Source Water Assessment Plan (SWAP), and is available for inspection at the Water Treatment Plant. An analysis of the susceptibility of the Nicholasville Utilities water supply to contamination indicates that the susceptibility is generally low, however non-point source pollution, or "people pollution", can impact source water quality. With each rainfall, herbicides, pesticides, fertilizers, animal wastes, and household chemicals are washed from impermeable surfaces and into storm drains, ditches, sinkholes, or streams that flow into the Kentucky River. Please report any activity that might jeopardize the source water supply.

Drinking water, including bottled water, may reasonably be expected to contain at least small amounts of some contaminants. The presence of contaminants does not necessarily indicate that water poses a health risk. More information about contaminants and potential health effects may be obtained by calling the Environmental Protection Agency's Safe Drinking Water Hotline (800-426-4791).

The sources of drinking water (both tap water and bottled water) include rivers, lakes, streams, ponds, reservoirs, springs, and wells. As water travels over the surface of the land or through the ground, it dissolves naturally occurring minerals and, in some cases, radioactive material, and may pick up substances resulting from the presence of animals or from human activity. Contaminants that may be present in source water include: Microbial contaminants, such as viruses and bacteria, (sewage plants, septic systems, livestock operations, or wildlife). Inorganic contaminants, such as salts and metals, (naturally occurring or from stormwater runoff, wastewater discharges, oil and gas production, mining, or farming). Pesticides and herbicides, (stormwater runoff, agriculture or residential uses). Organic chemical contaminants, including synthetic and volatile organic chemicals, (by-products of industrial processes and petroleum production, or from gas stations, stormwater runoff, or septic systems). Radioactive contaminants, (naturally occurring or from oil and gas

In order to ensure that tap water is safe to drink, EPA prescribes regulations that limit the amount of certain contaminants in water provided by public water systems. FDA regulations establish limits for contaminants in bottled water to provide the same protection for public health.

Some people may be more vulnerable to contaminants in drinking water than the general population. Immuno-compromised persons such as persons with cancer undergoing chemotherapy, persons who have undergone organ transplants, people with HIV/AIDS or other immune system disorders, some elderly, and infants can be particularly at risk from infections. These people should seek advice about drinking water from their health care providers. EPA/CDC guidelines on appropriate means to lessen the risk of infection by Cryptosporidium and other microbial contaminants are available from the Safe Drinking Water Hotline (800-426-4791).

Some or all of these definitions may be found in this report:

Information About Lead:

Maximum Contaminant Level (MCL) - the highest level of a contaminant that is allowed in drinking water. MCLs are set as close to the MCLGs as feasible using the best available treatment technology.

Maximum Contaminant Level Goal (MCLG) - the level of a contaminant in drinking water below which there is no known or expected risk to health. MCLGs allow for a margin of safety.

Maximum Residual Disinfectant Level (MRDL) - the highest level of a disinfectant allowed in drinking water. There is convincing evidence that addition of a disinfectant is necessary for control of microbial contaminants.

Maximum Residual Disinfectant Level Goal (MRDLG) - the level of a drinking water disinfectant below which there is no known or expected risk to health. MRDLGs do not reflect the benefits of the use of disinfectants to control microbial contaminants.

Below Detection Levels (BDL) - laboratory analysis indicates that the contaminant is not present.

Not Applicable (N/A) - does not apply.

Parts per million (ppm) - or milligrams per liter, (mg/l). One part per million corresponds to one minute in two years or a single penny in \$10,000.

Parts per billion (ppb) - or micrograms per liter, (µg/L). One part per billion corresponds to one minute in 2,000 years, or a single penny in \$10,000,000.

Parts per trillion (ppt) - one part per trillion corresponds to one minute in 2,000,000 years, or a single penny in \$10,000,000,000.

Parts per quadrillion (ppq) - one part per quadrillion corresponds to one minute in 2,000,000,000 years or one penny in \$10,000,000,000,000.

Picocuries per liter (pCi/L) - a measure of the radioactivity in water.

Millirems per year (mrem/yr) - measure of radiation absorbed by the body.

Million Fibers per Liter (MFL) - a measure of the presence of asbestos fibers that are longer than 10 micrometers.

Nephelometric Turbidity Unit (NTU) - a measure of the clarity of water. Turbidity has no health effects. However, turbidity can provide a medium for microbial growth. Turbidity is monitored because it is a good indicator of the effectiveness of the filtration

Variances & Exemptions (V&E) - State or EPA permission not to meet an MCL or a treatment technique under certain conditions.

Action Level (AL) - the concentration of a contaminant which, if exceeded, triggers treatment or other requirements that a water system shall follow.

Treatment Technique (TT) - a required process intended to reduce the level of a contaminant in drinking water.

Level 1 Assessment - A Level 1 assessment is a study of the water system to identify potential problems and determine (if possible) why total coliform bacteria have been found in our water system.

Level 2 Assessment - A Level 2 assessment is a very detailed study of the water system to identify potential problems and determine (if possible) why an E. coli MCL violation has occurred and/or why total coliform bacteria have been found in our water system on multiple occasions

If present, elevated levels of lead can cause serious health problems, especially for pregnant women and young children. Lead in drinking water is primarily from materials and components associated with service lines and home plumbing. Your local public water system is responsible for providing high quality drinking water, but cannot control the variety of materials used in plumbing components. When your water has been sitting for several hours, you can minimize the potential for lead exposure by flushing your tap for 30 seconds to 2 minutes before using water for drinking or cooking. If you are concerned about lead in your water, you may wish to have your water tested. Information on lead in drinking water, testing methods, and steps you can take to minimize exposure is available from the Safe Drinking Water Hotline or at http://www.epa.gov/safewater/lead.



Kentucky Rural Water Association

To understand the possible health effects described for many regulated contaminants, a person would have to drink 2 liters of water every day at the MCL level for a lifetime to have a one-in-a-million chance of having the described health effect.

The data presented in this report are from the most recent testing done in accordance with administrative regulations in 401 KAR Chapter 8. As authorized and approved by EPA, the State has reduced monitoring requirements for certain contaminants to less often than once per year because the concentrations of these contaminants are not expected to vary significantly from year to year. Some of the data in this table, though representative, may be more than one year old. **Copies of this report are available upon request by contacting our office during business hours.**

Regulated Contaminan			Nicholasvill	e Water I	Departm	ent				
Contaminant	l rest res.	, and a second	Report		Range		Date of		Likely Source of	
[code] (units)	MCL	MCLG	Level		Detection		Sample	Violation	Contamination	
Inorganic Contaminant							~ 			
Barium [1010] (ppm)	2	2	0.03	0.03	to 0.0)3	May-23	No	Drilling wastes; metal refineries; erosion of natural deposits	
Fluoride [1025] (ppm)	4	4	0.76	0.76	to 0.7	76	May-23	No	Water additive which promotes strong teeth	
Disinfectants/Disinfection	on Bypro	ducts and Pr	ecursors							
Total Organic Carbon (ppm) (measured as ppm, but reported as a ratio)	TT*	N/A	1.36 (lowest average)	0.99 to 2.08 (monthly ratios)			2023	No	Naturally present in environment.	
*Monthly ratio is the % TOC re	emoval achi	eved to the % TO	C removal requi	red. Annual	average m	ust be	1.00 or greater	for compliar	nce.	
Chlorine (ppm)	MRDL = 4	MRDLG = 4	0.94 (highest average)	0.2	to 1.6	58	2023	No	Water additive used to control microbes.	
HAA (ppb) (Stage 2) [Haloacetic acids]	60	N/A	37 (high site average)	-	to 78	-	2023	No	Byproduct of drinking water disinfection	
TTHM (ppb) (Stage 2) [total trihalomethanes]	80	N/A	63 (high site average)		to 100		2023	No	Byproduct of drinking water disinfection.	
Household Plumbing C	ontamina	nts								
Copper [1022] (ppm) Round 1 sites exceeding action level 0	AL = 1.3	1.3	0.03 (90 th percentile)	0	to 0.0	75	Sep-22	No	Corrosion of household plumbing systems	
Other Constituents										
Turbidity (NTU) TT	Al	Allowable Highest Sin			Lowe	st	Violation			
* Representative samples		Levels	Measuremen	t	Month	ly %		Likely S	ource of Turbidity	
Turbidity is a measure of the clarity of the water and not a contaminant.	Less than (an 1 NTU* 0.3 NTU in nthly samples	0.21		10	0	No	Soil runoff		

Important Information about Your Drinking Water

Availability of Monitoring Data for Unregulated Contaminants for Nicholasville Water System

As required by US Environmental Protection Agency (EPA), our water system has sampled for a series of unregulated contaminants. This is the fifth round of unregulated contaminant monitoring and samples for 29 per- and polyfluoroalkyl substances (PFAS) and lithium. Unregulated contaminants are those that don't yet have a drinking water standard set by EPA. The purpose of monitoring for these contaminants is to help EPA decide whether the contaminants should have a public health protection standard under regulation.

WHAT SHOULD YOU DO?

You do not have to do anything but as our customers you have a right to know that these data are available.

You may share this information with other people who drink this water, especially those who may not have received this notice directly (for example, people in apartments, nursing homes, schools, food establishments, medical facilities and businesses).

FOR MORE INFORMATION

For additional information on your water and the unregulated contaminants we sampled, refer to the annual Consumer Confidence Report (CCR) delivered by July 1 of each year.

For information on the Fifth Unregulated Contaminant Monitoring Program, visit the EPA UCMR 5 Fact Sheet (www.epa.gov/system/files/documents/2022-02/ucmr5-factsheet.pdf). If you want to speak with someone at the water system about the results, please contact Scott House at 859.885.6974 or at scott.house@nicholasville.org.

This notice is being sent to you by Nicholasville Water System. KY Water System ID#: KY0570315 Date distributed: **5/24/2024**

INFORMATION ABOUT PFAS TESTING IN YOUR DRINKING WATER

Nicholasville Water System KY0570315

WHAT ARE PFAS?

Per- and polyfluoroalkyl substances, also called "PFAS," are a group of manufactured chemicals that have been used in industry and consumer products since the 1940s. PFAS have characteristics that make them useful in a variety of products, including nonstick cookware, waterproof clothing, stain-resistant carpets and fabrics, and firefighting foam, as well as in certain manufacturing processes. There are thousands of different PFAS. The domestic production or use of some PFAS (like PFOA and PFOS) has been largely phased out but others continue to be used.

PFAS tend to break down extremely slowly in the environment and can build up in people, animals, and the environment over time. PFAS have been found in water, air, and soil across the nation and around the globe. Because of this, PFAS can end up in the water sources that communities rely on for drinking water. Scientific studies show links between certain levels of PFAS exposure over time and harmful health effects in humans and animals.

Additional information on PFAS from the United States Environmental Protection Agency (EPA) can be found at https://www.epa.gov/pfas.

WHAT IS THE FIFTH UNREGULATED CONTAMINANT MONITORING RULE (UCMR 5)?

The Safe Drinking Water Act requires that once every five years EPA issue a list of unregulated contaminants to be monitored by public water systems. The Fifth Unregulated Contaminant Monitoring Rule (UCMR 5) was published on December 27, 2021. UCMR 5 requires sample collection for 30 chemical contaminants between 2023 and 2025 using analytical methods developed by EPA and consensus organizations. This action provides EPA and other interested parties with scientifically valid data on the national occurrence of these contaminants in drinking water. Consistent with EPA's PFAS Strategic Roadmap, UCMR 5 will provide new data that is critically needed to improve EPA's understanding of the frequency that 29 PFAS (and lithium) are found in the nation's drinking water systems and at what levels. This data will ensure science-based decision-making and help prioritize protection of disadvantaged communities.

More information on the UCMR 5 can be found at https://www.epa.gov/system/files/documents/2022-02/ucmr5-factsheet.pdf.

WHAT IS KNOWN ABOUT PFAS IN MY DRINKING WATER?

Nicholasville Water System started testing our drinking water for UCMR 5 on 1/26/2023. EPA requires that we notify you within 12 months of the availability of this data and include it in our Consumer Confidence Report that is issued annually; however, we believe it is important to share it with you now.

The results for PFAS that have an EPA Drinking Water Health Advisory Level and/or proposed National Primary Drinking Water Regulation (NPDWR) Maximum Contaminant Level (MCL) are provided in the table below. The full report is attached.

EPA anticipates posting the first set of national preliminary UCMR 5 results in mid-2023 and expects to update the results approximately quarterly thereafter at https://www.epa.gov/dwucmr/occurrence-data-unregulated-contaminant-monitoring-rule#5.

PFAS	MRL¹ (ppt)	EPA Health Advisory Level (ppt) ²	Proposed NPDWR MCL	Sample Results (ppt)	Hazard Index Calculation
perfluorooctanoic acid (PFOA)	4	0.004 (interim)	4.0 ppt	ND	NA
perfluorooctanesulfonic acid (PFOS)	4	0.02 (interim)	4.0 ppt	ND	NA
hexafluoropropylene oxide dimer acid (HFPO-DA) (GenX chemicals)	5	10 (final)		ND	
perfluorobutanesulfonic acid (PFBS)	3	2,000 (final)	1.0 Hazard	ND	HI=0
perfluorohexane sulfonic acid (PFHxS)	3		Index ³ (unitless)	ND	111-0
perfluorononanoic acid (PFNA)	4			ND	

¹MRL - Minimum Reporting Level, lowest concentration that can reliably be measured.

² ppt - parts per trillion (ppt)

³ Hazard Index - A tool to evaluate the potential increased health risk from mixtures of PFAS that may be found together in contaminated water.

WHAT IS BEING DONE ABOUT PFAS IN DRINKING WATER?

On June 15, 2022, EPA issued interim updated drinking water health advisories for PFOA and PFOS. At the same time, EPA also issued final health advisories for PFBS and GenX chemicals. EPA health advisories are non-enforceable and non-regulatory.

More information on EPA's health advisory levels is available at https://www.epa.gov/sdwa/questions-and-answers-drinking-water-health-advisories-pfoa-pfos-genx-chemicals-and-pfbs.

On March 14, 2023, EPA proposed a new drinking water regulation to establish legally enforceable limits for six PFAS known to occur in drinking water. The six PFAS are PFOA, PFOS, GenX chemicals, PFBS, PFHxS, and PFNA. No action is required for drinking water systems until EPA finalizes the rule, which is expected around the end of 2023.

The Nicholasville Water Treatment Plant is currently evaluating our existing treatment techniques for the effectiveness of PFAS removal. We are also reviewing technologies that could be implemented if PFAS levels exceed proposed limits.

WHAT EPA IS PROPOSING AND WHAT DO WATER SYSTEMS HAVE TO DO?

Specifically, EPA is proposing:

- An enforceable limit for PFOA and PFOS. EPA is proposing to regulate PFOA and PFOS at a level they can be reliably measured, which is 4.0 parts per trillion (ppt).
- An enforceable limit on a combination of GenX chemicals, PFBS, PFHxS, and PFNA. The proposed rule also would place limits on any mixture containing one or more of GenX chemicals, PFBS, PFHxS, and/or PFNA. For these PFAS, water systems would use an approach called a hazard index. This approach protects communities from the additive effects of multiple PFAS when they occur together.
- **Monitoring**. EPA is proposing requirements for monitoring for the six PFAS that build upon EPA's long established monitoring framework.
- **Public notification**. Public water systems would be required to notify the public if monitoring detects these PFAS at levels that exceed the proposed limits.
- **Treatment**. Public water systems would be required to take actions to reduce the levels of these PFAS in drinking water if they exceed the proposed limits. This could include removing these chemicals through various types of treatment or switching to an alternative water supply that meets the standard.

More information on EPA's proposed PFAS drinking water regulation is available at https://www.epa.gov/sdwa/and-polyfluoroalkyl-substances-pfas.

CAN I STILL DRINK MY TAP WATER AND USE IT TO COOK AND BATHE?

Yes. EPA is not recommending bottled water for communities based solely on concentrations of PFAS chemicals in drinking water that exceed the health advisory levels. They also highlight that PFAS cannot be removed by heating or boiling water. If you choose to test your water yourself, it is important to use a state-certified laboratory using EPA-developed testing methods. If you remain concerned about the level of PFAS in your drinking water, you may consider installing an in-home water treatment device that is certified by an

WHAT IS A PART PER TRILLION? A part per trillion describes the amount of something, in this case PFAS, in water or soil. Here is an idea of what that means: parts per million (ppm) 3 drops added to a 42-gallon barrel parts per billion (ppb) 1 drop added to a large tanker truck

independent party, currently available for PFAS (NSF P473), and maintained to ensure that the treatment remains effective over time.

More information is available below and at https://www.epa.gov/sdwa/questions-and-answers-drinking-water-health-advisories-pfoa-pfos-genx-chemicals-and-pfbs#q6.

WHAT CAN I DO TO REDUCE MY OVERALL EXPOSURE TO PFAS?

Because certain PFAS are known to cause risks to human health, and due to their pervasiveness, the most important steps you and your family can take to protect your health is to understand how to limit your exposure. Learn more at https://www.epa.gov/pfas/meaningful-and-achievable-steps-you-can-take-reduce-your-risk.

WHERE CAN I FIND ADDITIONAL INFORMATION ABOUT PFAS?

For general questions call the Nicholasville Water Treatment Plant at 859-885-6974.

Learn more about PFAS in Kentucky at https://eec.ky.gov/PFAS.

Read EPA's PFAS Strategic Roadmap at https://www.epa.gov/pfas/pfas-strategic-roadmap-epas-commitments-action-2021-2024.

EPA explains PFAS at https://www.epa.gov/pfas/pfas-explained.

PFAS health effect information can also be found on the U.S. Centers for Disease Control and Prevention (CDC) website at https://www.atsdr.cdc.gov/pfas/health-effects/index.html.



CENTRAL DIVISION | Fayette and Surrounding Counties

PWSID: KY0340250

QUALITY. ONE MORE WAY WE KEEP LIFE FLOWING.



WE KEEP LIFE FLOWING®

What is a **Consumer Confidence Report (CCR)**

Once again, we proudly present our Annual Water Quality Report, also referred to as a Consumer Confidence Report (CCR). CCRs let consumers know what contaminants, if any, were detected in their drinking water as well as related potential health effects. CCRs also include details about where your water comes from and how it is treated. Additionally, they educate customers on what it takes to deliver safe drinking water and highlight the need to protect drinking water sources.

We are committed to delivering high quality drinking water service. To that end, we remain vigilant in meeting the challenges of source water protection, water conservation, environmental compliance, sustainability and community education while continuing to serve the needs of all our water users.

This report contains important information about your drinking water. Translate it, or speak with someone who understands it at 1-800-678-6301.

Este informe contiene información muy importante sobre su agua potable. Tradúzcalo o hable con alguien que lo entienda bien al 1-800-678-6301.

Ntawm no yog ib co lus qhia tseem ceeb heev txog koj cov dej seb huv npaum li cas. Yog tias koj xav tau kev pab txhais cov lus qhia no, thov hu rau peb ntawm 1-800-678-6301.

這是關於您的水質的十分重要的資訊。如果您需要幫助翻譯此資訊 請致電 1-800-678-6301 與我們聯繫。

आपके पानी की गुणवत्ता के बारे में यह बहुत महत्वपूर्ण सूचना है। यदि इस सूचना के अनुवाद के लिए आपको सहायता की जरूरत हो, तो कृपया 1-800-678-6301 र हमें काल करें।

Это очень важная информация о качестве Вашей воды. Если Вам требуется перевод этой информации, позвоните нам по телефону 1-800-678-6301.

Ito ay isang napakahalagang impormasyon tungkol sa kalidad ng iyong tubig. Kung iyong kailangan ng tulong sa pagsalin ng impormasyon na ito, mangyaring tumawag sa amin sa 1-800-678-6301.

Đây là thông tin rất quan trọng về chất lượng nước của quý vị. Nếu quý vị cần thông dịch thông tin này, xin gọi chúng tôi theo số 1-800-678-6301.

TABLE OF CONTENTS

What is a Consumer Confidence Report	2
A message from our President	3
Mark of Excellence	4
About Your Drinking Water Supply	5
What are the Sources of Contaminants?	6
Protecting Your Drinking Water Supply	7
About Lead	8
Important Information About Your Water	9
Water Quality Results	10
Definitions of Terms Used in Document	11
Water Quality Results: Detailed Tables 1	2-14
Public Notification:	
Unregulated Contaminant Monitoring	15
Steps to Save Water	16
About Us	17
Contact Us	18

A message from **Kentucky American Water's President**



Kathryn Nash
President, Kentucky
American Water

Dear Kentucky American Water Customer,

Having access to safe, reliable water service is something that can be easily taken for granted. At Kentucky American Water, it's our top priority.

I am pleased to share with you our 2023 Consumer Confidence Report, which is a testament to the hard work and dedication of our employees. As you read through this information, you will see that we continue to supply high quality drinking water service to keep your life flowing.

We monitor and test your water at multiple points throughout our process of drawing it from its source, treating it to meet drinking water standards, and distributing it through our pipeline systems. In fact, we test for about 100 regulated contaminants as required by state and federal drinking water standards.

QUALITY: We take water quality so seriously that all three of our water treatment plants have been nationally recognized with Directors Awards from the U.S. Environmental Protection Agency's (EPA) Partnership for Safe Water program for surpassing federal and state drinking water standards. We remain committed to protecting our sources of drinking water. We utilize advanced technology and detection methods that are paving the way for source water protection across the country.

SERVICE: Last year, we invested \$57 million to upgrade our water and wastewater treatment and pipeline systems in the communities we serve. These investments allowed us to improve water quality, water pressure and service reliability for our customers.

VALUE: While costs to provide water service continue to increase across the country, our investments help us provide high quality water service that remains an exceptional value for such an essential service.

We hope our commitment to you and our passion for water shine through in this report detailing the source and quality of your drinking water in 2023. We will continue to work to keep your life flowing – today, tomorrow and in the future.

We're proud to be your local water service provider,

Kathryn Nash Kentucky American Water This report contains important information about your drinking water. Translate it or speak with someone who understands it at 1-800-678-6301, Monday-Friday, 7 a.m. to 7 p.m.



ATTENTION: Landlords and Apartment Owners

Please share a copy of this notice with your tenants. It includes important information about their drinking water quality.







EVERY STEP OF THE WAY.

Our team monitors and tests your water at multiple points throughout our process of drawing it from its source, treating it to meet drinking water standards, and distributing it through our pipeline systems. In fact, American Water performs over one million tests annually for about 100 regulated contaminants, nationwide.



EXPERTISE. RECOGNIZED AT THE HIGHEST LEVEL.

American Water is an expert in water quality testing, compliance and treatment and has established industry-leading water testing facilities. Our dedicated team of scientists and researchers are committed to finding solutions for water quality challenges and implementing new technologies. American Water is recognized as an industry leader in water quality and works cooperatively with the EPA so that drinking water standards and new regulations produce benefits for customers and public water suppliers. American Water has earned awards from the EPA's Partnership for Safe Water as well as awards for superior water quality from state regulators, industry organizations, individual communities, and government and environmental agencies.



WATER QUALITY. DOWN TO A SCIENCE.

Our team also has access to American Water's Central Laboratory in Belleville, Illinois, which conducts sophisticated drinking water testing and analysis. American Water scientists refine testing procedures, innovate new methods, and set new standards for detecting potentially new contaminants—even before regulations are in place.



MAINTAINING QUALITY FOR FUTURE GENERATIONS.

Just as Kentucky American Water is investing in research and testing, we also understand the importance of investing in the infrastructure that provides high-quality water service to you. Last year alone, we invested approximately \$57 million to improve our water and wastewater treatment and pipeline systems.

NOT JUST MEETING DRINKING WATER STANDARDS— SURPASSING THEM.

The EPA regulates about 100 potential contaminants and sets stringent standards for each one. **Kentucky American Water takes water quality so seriously that:**

All 3 of our water treatment plants, Kentucky River Station, Richmond Road Station, and Kentucky River Station II, have been nationally recognized with Directors Awards from the EPA's Partnership for Safe Water program for our long-term commitment to optimizing operations, achieving outstanding performance, and protecting public health and the environment.





WHERE YOUR WATER COMES FROM

The drinking water supply for **Kentucky American Water's Central Division** is surface water from pools 3 and 9 of the Kentucky River as well as the Jacobson Reservoir. The Kentucky River passes south of Lexington then flows north past Owen County to the Ohio River. Jacobson Reservoir is located in south-central Fayette County. This surface water provides the primary source of drinking water produced by our three water treatment plants.

The Kentucky Division of Water approved a **Source Water Assessment and Protection Plan** for Kentucky American Water. This plan focuses on potential sources of contamination for the water supplies used by Kentucky American Water.

The Kentucky River is most vulnerable to contamination from agricultural runoff, which may include pesticides, nutrients and silt from croplands, and substances resulting from the presence of animals on pasturelands.

Jacobson Reservoir is most vulnerable to urban stormwater runoff, which may include heavy metals from paved areas, nutrients, pesticides and organics (e.g., yard waste) from lawn care. Industrial and construction runoff in urban areas may include silts, synthetic chemicals, and metals. A copy of the completed Source Water Assessment and Protection Plan may be viewed by calling our Customer Service Center at 800-678-6301.

Learn more about local waterways at: https://mywaterway.epa.gov/

The Kentucky River Station, Richmond Road Station, and Kentucky River Station II are capable of reliably producing up to a combined total of 85 million gallons of water per day (MGD). Our treatment processes are designed to protect human health by reducing contaminant concentrations to levels well below what might cause health concerns.



YOU CAN BE INVOLVED IN MATTERS THAT AFFECT YOUR WATER

Kentucky American Water welcomes your comments and questions regarding your water. To provide feedback on decisions that may affect the quality of your water, for questions about your water or this report, or to obtain additional copies of this report, please call our Customer Service Center at 800-678-6301 or 859-269-2386 ext 6 for Bob Money, Manager, Water Quality and Environmental Compliance.

As a customer of a utility regulated by the Kentucky Public Service Commission, you have the opportunity to participate in periodic public hearings regarding Kentucky American Water. For more information about this process, please refer to the Public Service Commission website at http://psc.ky.gov/or call 800-772-4636.



SPECIAL HEALTH INFORMATION

Some people may be more vulnerable to contaminants in drinking water than the general population. Immuno-compromised persons such as persons with cancer undergoing chemotherapy, persons who have undergone organ transplants, people with HIV/AIDS or other immune system disorders, some elderly, and infants can be particularly at risk from infections. These people should seek advice about drinking water from their health care providers. EPA/Centers for Disease Control and Prevention (CDC) guidelines on appropriate means to lessen the risk of infection by Cryptosporidium and other microbial contaminants are available from the Safe Drinking Water Hotline (800-426-4791).

What are the **Sources of Contaminants**?

To provide tap water that is safe to drink, EPA prescribes regulations which limit the amount of certain contaminants in water provided by public water systems. U.S. Food and Drug Administration (FDA) regulations establish limits for contaminants in bottled water which must provide the same protection for public health.

Drinking water, including bottled water, may reasonably be expected to contain at least small amounts of some contaminants. The presence of contaminants does not necessarily indicate that water poses a health risk. More information about contaminants and potential health effects can be

obtained by calling the Environmental Protection Agency's Safe Drinking Water Hotline

(800-426-4791).

The sources of drinking water (both tap water and bottled water) include rivers, lakes, streams, ponds, reservoirs, springs, aquifers and/or groundwater. As water travels over the surface of the land or through the ground, it dissolves naturally-occurring minerals and, in some cases, radioactive material, and can pick up substances resulting from the presence of animals or from human activity.

CONTAMINANTS THAT MAY BE PRESENT IN SOURCE WATER INCLUDE:

33.11.7	
Microbial Contaminants	such as viruses and bacteria, which may come from sewage treatment plants, septic systems, agricultural livestock operations, and wildlife.
Inorganic Contaminants	such as salts and metals, which can be naturally occurring or may result from urban storm water runoff, industrial or domestic wastewater discharges, oil and gas production, mining, or farming.
Pesticides and Herbicides	which may come from a variety of sources, such as agriculture, urban storm water runoff, and residential uses.
Organic Chemical Contaminants	including synthetic and volatile organic chemicals, which are by-products of industrial processes and petroleum production, and may also, come from gas stations, urban storm water runoff, and septic systems.
Radioactive Contaminants	which can be naturally occurring or may be the result of oil and gas production and mining activities.



Protecting Your Drinking Water Supply

Protecting drinking water at the source is an important part of the process to treat and deliver high quality water. It takes a community effort to protect our shared resources. This includes utilities, businesses, residents, government agencies, and organizations. Everyone who lives, works, and plays in the area has a role and stake in clean water supplies.

WHAT CAN YOU DO?

Quality drinking water starts upstream. Everyone can help maintain and improve drinking water supplies through the following actions:

- Properly dispose of pharmaceuticals, household chemicals, oils, and paints
- Materials can impact waterways if poured down the drain, flushed down the toilet, or dumped on the ground
- Check for leaks from automobiles and heating fuel tanks. Clean up any spills using an absorbent material like cat litter. Sweep up the material and put it in a sealed bag; check with the local refuse facility for proper disposal
- Clean up after your pets and limit the use of fertilizers and pesticides
- Take part in watershed activities

Report any spills, illegal dumping or suspicious activity to the Kentucky Department of Environmental Protection, Emergency Response Branch: 1-800-928-2380

WHAT ARE WE DOING?

Our priority is to provide reliable, quality drinking water service for customers. The source of supply is an important part of that mission. We work to understand and reduce potential risks to your drinking water supply by collaborating with regulators and community stakeholders.

Here are a few of the efforts underway to protect our shared water resources:



Community Involvement: We have a proactive public outreach program to help spread the word and get people involved. This includes school education, community education sponsorships, and other community activities.



Environmental Grant Program: Each year, we offer funding for innovative, community-based environmental projects that improve, restore or protect watersheds in our local communities.



Pharmaceutical Collection: We support the biannual Drug Take Back event and funded a drop box location at the Lexington Police Department lobby for residents to safely dispose of unwanted drugs for free. This helps keep pharmaceutical products from entering water supplies.



Backflow Prevention: This program safeguards the water supply by eliminating cross connections in our distribution system and ensuring the proper installation and maintenance of backflow prevention devices. These devices block the reverse flow of water from hazards originating on customers' properties and temporary connections from entering our water lines. Visit www.kentuckyamwater.com for more information or contact the Cross Connection Department at KAW.cc@amwater.com or 859-544-0903.

About **Lead**

Lead can cause serious health problems, especially for pregnant women and young children. Lead in drinking water is primarily from materials and components associated with service lines and home plumbing.. Kentucky American Water is responsible for providing high quality drinking water and removing lead pipes, but cannot control the variety of materials used in plumbing components in your home. You share the responsibility for protecting yourself and your family from the lead in your home plumbing. You can take responsibility by identifying and removing lead materials within your home plumbing and taking steps to reduce your family's risk. Before drinking tap water, flush your pipes for several minutes by running your tap, taking a shower, doing laundry or a load of dishes. You can also use a filter certified by an American National Standards Institute accredited certifier to reduce lead in drinking water. If you are concerned about lead in your water, you may wish to have your water tested. Information on lead in drinking water, testing methods, and steps you can take to minimize exposure is available at http://www.epa.gov/safewater/lead.

Gooseneck Curb Stop Water Service Line Water Service Line Owned by Utility Owned by Customer

Please note: This diagram is a generic representation. Variations may apply.

The most common source of lead in tap water is from the customer's plumbing and their service line.

The utility-owned water mains are not made of lead; however, the water service line that carries the water from the water main in the street to your home could be. Homeowners' service lines may be made of lead, copper, galvanized steel or plastic. You can assess your service line material where it enters your home, typically in your basement, crawl space or garage, near the inlet valve.

MINIMIZING YOUR POTENTIAL EXPOSURE

You cannot see, smell or taste lead, and boiling water will not remove lead. Here are steps you can take to reduce your potential exposure if lead exists in your home plumbing.

CHECK YOUR PLUMBING AND SERVICE LINE

If you live in an older home, consider having a licensed plumber check your plumbing for lead. If your service line is made of lead, and you're planning to replace it, be sure to contact us at 1-800-678-6301.



1. Flush your taps. The longer the water lies dormant in your home's plumbing, the more lead it might contain. If the water in your faucet has gone unused for more than six hours, flush the tap with cold water for 30 seconds to two minutes before drinking or using it to cook. To conserve water, catch the running water and use it to water your plants.



2. Use cold water for drinking and cooking. Hot water has the potential to contain more lead than cold water. If hot water is needed for cooking, heat cold water on the stove or in the microwave.



3. Routinely remove and clean all faucet aerators.



4. Look for the "Lead Free" label when replacing or installing plumbing fixtures.



5. Follow manufacturer's instructions for replacing water filters in household appliances, such as refrigerators and ice makers, as well as home water treatment units and pitchers. Look for NSF 53 certified filters.



6. Flush after plumbing changes. Changes to your service line, meter, or interior plumbing may result in sediment, possibly containing lead, in your water supply. Remove the strainers from each faucet and run the water for 3 to 5 minutes.

Important Information About **Drinking Water**

CHLORAMINES

Chloramines are a Kentucky and federally approved alternative to free chlorine for water disinfection. Chloramines can reduce disinfection by-product formation and may help reduce concerns related to taste. Chloramines are also used by many American Water systems and many other water utilities nationally.

Chloramines have the same effect as chlorine for typical water uses with the exception that chloramines must be removed from water used in kidney dialysis and fish tanks or aquariums.

Treatments to remove chloramines are different than treatments for removing chlorine. Please contact your physician or dialysis specialist for questions pertaining to kidney dialysis water treatment. Contact your pet store or veterinarian for questions regarding water used for fish and other aquatic life.

CRYPTOSPORIDIUM

Cryptosporidium is a microbial pathogen found in surface water throughout the United States. Although filtration removes Cryptosporidium, the most commonly used filtration methods cannot guarantee 100 percent removal. Ingestion of Cryptosporidium may cause cryptosporidiosis, an abdominal infection. Symptoms of infection include nausea, diarrhea, and abdominal cramps. Most healthy individuals can overcome the disease within a few weeks. People with severely weakened immune systems have a risk of developing lifethreatening illness. We encourage such individuals to consult their doctor regarding appropriate precautions to take to avoid infection. Cryptosporidium must be ingested to cause disease, and it may be spread through means other than drinking water.

Current test methods do not allow us to determine if the organisms are dead or if they are capable of causing disease. Our 2015 through 2017 monitoring indicates the presence of these organisms in our source water. Kentucky American Water's treatment processes are designed to remove Cryptosporidium from the water.





WATER QUALITY STATEMENT

We are pleased to report that during calendar year 2023, the results of testing of your drinking water complied with all state and federal drinking water requirements.

For your information, we have compiled the following tables showing the testing of your drinking water during 2023. The Kentucky Division of Water allows us to monitor for some contaminants less than once per year because the concentration of the contaminants does not change frequently. Some of our data, though representative, are more than one year old.

Definition of Terms that may appear in this report

Action Level: The concentration of a contaminant which, if exceeded, triggers treatment or other requirements which a water system must follow

Level 1 Assessment: A Level 1 assessment is a study of the water system to identify potential problems and determine (if possible) why total coliform bacteria have been found in our water system

Level 2 Assessment: A Level 2 assessment is a very detailed study of the water system to identify potential problems and determine (if possible) why an E. coli MCL violation has occurred and/or why total coliform bacteria have been found in our water system on multiple occasions

LRAA: Locational Running Annual Average

Maximum Contaminant Level (MCL):

The highest level of a contaminant that is allowed in drinking water. MCLs are set as close to the MCLGs as feasible using the best available treatment technology

Maximum Contaminant Level Goal (MCLG): The level of a contaminant in drinking water below which there is no known or expected risk to health.

MCLGs allow for a margin of safety

Maximum Residual Disinfectant
Level (MRDL): The highest level of a
disinfectant allowed in drinking water.
There is convincing evidence that
addition of a disinfectant is necessary
for control of microbial contaminants

Maximum Residual Disinfectant
Level Goal (MRDLG): The level of a
drinking water disinfectant below
which there is no known or expected
risk to health. MRDLGs do not reflect
the benefits of the use of disinfectants
to control microbial contaminants

MFL: Million fibers per liter

NA: Not applicable

N/A: No data available

ND: Not detected

Nephelometric Turbidity Units (NTU):

A measurement of the clarity, or turbidity, of the water

pH: A measurement of acidity, 7.0 being neutral

picocuries per liter (pCi/L):

Measurement of the natural rate of disintegration of radioactive contaminants in water

parts per billion (ppb): One part substance per billion parts water, or micrograms per liter (ug/L)

parts per million (ppm): One part substance per million parts water, or milligrams per liter (mg/L)

parts per trillion (ppt): One part substance per trillion parts water, or nanograms per liter (ng/L)

Public Water System Identification (**PWSID**): A unique identification number assigned to a public water system by their regulatory agency

RAA: Running Annual Average

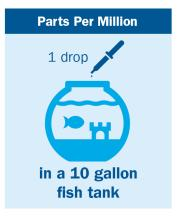
Secondary Maximum Contaminant Level (SMCL): Secondary MCLs are set to protect the odor, taste, and appearance of drinking water

Treatment Technique (TT): A required process intended to reduce the level of a contaminant in drinking water


Variance and Exemptions: State or EPA permission not to meet an MCL or utilize a treatment technique under certain conditions

%: Percent

MEASUREMENTS







PWSID: KY0340250

Kentucky American Water conducts extensive monitoring to determine if your water meets all water quality standards. The detections of our monitoring are reported in the following tables. While most monitoring was conducted in 2023, certain substances are monitored less than once per year because the levels do not change frequently. For help with interpreting the tables below, see the "Definition of Terms" on the previous page. Some unregulated substances are measured, but maximum contaminant levels have not been established by the government. These contaminants are shown for your information.

NOTE: Regulated contaminants not listed in these tables were not found in the treated water supply.

	REGULATED SUBSTANCES - Collected at the Treatment Plant												
Substance	Year	Compliance	MCLG	MCL	Kentuck Stat		Richmor Stat		Kentuci Stati	cy River on II	Tunical Course		
(with units) S	Sampled	Achieved			Highest Value	Range	Highest Value	Range	Highest Value	Range	Typical Source		
Arsenic (ppb)	2023	Yes	NA	10	ND	NA	1	NA	2	NA	Erosion of natural deposits; runoff from orchards; runoff from glass and electronics production wastes		
Fluoride (ppm)	2023	Yes	4	4	0.69	NA	0.94	NA	0.76	NA	Erosion of natural deposits; water additive which promotes strong teeth; discharge from fertilizer and aluminum factories		
Nitrate (ppm)	2023	Yes	10	10	0.18	NA	0.02	NA	0.48	NA	Runoff from fertilizer use; leaching from septic tanks, sewage; erosion of natural deposits		
2,4-D (ppb)	2023	Yes	70	70	ND	NA	ND	NA	ND	ND - 0.3	Runoff from herbicide used on row crops		

TURBIDITY - Monitored at the Treatment Plant

Substance	Year	Year	Year		Compliance	Compliance	Compliance	Compliance				tucky River Station		mond Road Station		tucky River station II	
with units)	Sampled	Achieved	MCLG	MCL	Highest Value	Lowest Monthly % of Samples ≤ 0.3 NTU	Highest Value	Lowest Monthly % of Samples ≤ 0.3 NTU	Highest Value	Lowest Monthly % of Samples ≤ 0.3 NTU	Typical Source						
Turbidity (NTU)	2023	Yes	NA	TT	0.09	100%	0.10	100%	0.07	100%	Soil runoff						

Turbidity: Turbidity is the clarity of water. It is measured as an indicator of water quality and the effectiveness of the filtration system. Compliance with the turbidity Treatment Technique (TT) is achieved when 95% of four-hour filtered water readings are 0.3 NTU or lower and no readings are greater than 1 NTU.

MAXIMUM CONTAMINANT LEVELS (MCLs) are set at very stringent standards. To understand the possible health effects described for many regulated contaminants, a person would have to drink 2 liters of water every day at the MCL for a lifetime to have a one-in-a-million chance of having the described health effect.

	TREATMENT BYPRODUCTS PRECURSOR REMOVAL - Collected at the Treatment Plant												
Substance	Year	Compliance	MCLG	MOL		tucky River Station		nmond Road Station		tucky River Station II	T 1110		
(with units)	Sampled	Achieved	MICLG	WICL	Lowest RAA	Range of Monthly Ratios	Lowest RAA	Range of Monthly Ratios	Lowest RAA	Range of Monthly Ratios	Typical Source		
Total Organic Carbon (ppm)	2023	Yes	NA	TT	1.05	0.68 to 1.56	1.31	1.00 to 1.78	1.75	1.03 to 3.23	Naturally present in the environment		

Total Organic Carbon: Although the concentration listed is ppm, the values shown are ratios used to determine compliance. Compliance with the Treatment Technique (TT) requirement is based on the lowest running annual average (RAA) of monthly ratios of the treatment removal achieved compared to required removal. A minimum annual average ratio of 1.00 is required.

	REGULATED SUBSTANCES - Collected in the Distribution System											
Substance (with units)	Year Sampled	Compliance Achieved	MCLG	CLG MCL Running Annual Range D Average		Range Detected	Typical Source					
Haloacetic Acids (ppb)	2023	Yes	NA	60	37	4.3 to 47.7	By-product of drinking water disinfection					
Total Trihalomethanes (ppb)	2023	Yes	NA	80	47	20.5 to 56.8	By-product of drinking water disinfection					
Chloramines (ppm)	2023	Yes	MRDLG 4	MRDL 4	2.90	0.69 to 3.98	Water additive used to control microbes					
Chlorine (ppm)	2023	Yes	MRDLG 4	MRDL 4	2.90	0.98 to 3.78	Water additive used to control microbes					

Haloacetic Acids (HAAs) and Total Trihalomethanes (TTHMs): Compliance based on the highest LRAA (locational running annual average) that is calculated quarterly. The highest quarterly LRAA is the measured value in the table.

Chloramines and Chlorine: A public water system is compliant with the MRDL if the running annual average of monthly averages of samples taken in the distribution system computed quarterly is less than or equal to the MRDL.

	LEAD AND COPPER MONITORING PROGRAM - At least 50 tap water samples collected at customers' taps every 3 years											
Substance (with units) Year Sampled Compliance Achieved MCLG Action Level Percentile Action 90 th Percentile Range Number of Homes Above Action Level Sampled Action Level									Typical Source			
Lead (ppb)	2021	Yes	0	15	ND	ND to 2	59	0	Corrosion of household plumbing systems			
Copper (ppm)	2021	Yes	1.3	1.3	0.095	ND to 0.253	59	0	Corrosion of household plumbing systems			

PWSID: KY0340250

	ADDITIONAL WATER QUALITY PARAMETERS OF INTEREST - Water Leaving the Treatment Facility											
Substance	Year	SMCL		cky River ation		ond Road ation		cky River ition II				
(with units)	Sampled		Average	Range	Average	Range	Average	Range				
Alkalinity (ppm as CaCO ₃)	2023	NA	87	23 to 147	97	60 to 125	88	33 to 130				
Calcium (ppm)	2023	NA	21	16 to 26	54	48 to 60	40	38 to 41				
Chloride (ppm)	2023	250	14	14 to 15	61	58 to 64	21	21 to 21				
Fluoride (ppm)	2023	4	0.86	0.69 to 0.98	0.89	0.83 to 0.95	0.80	0.67 to 0.99				
lron (ppm)	2023	0.3	ND	ND	ND	ND	ND	ND				
Magnesium (ppm)	2023	NA	7	NA	6	NA	10	NA				
Manganese (ppm)	2023	0.05	ND	ND	ND	ND	ND	ND				
рН	2023	NA	7.6	7.0 to 8.0	7.6	7.3 to 8.3	7.2	7.0 to 7.5				
Sodium (ppm)	2023	NA	10.4	NA	34.2	NA	10.2	NA				
Sulfate (ppm)	2023	250	44	36 to 52	28	23 to 33	43	42 to 44				
Total Dissolved Solids (ppm)	2023	500	108	NA	244	NA	164	NA				
Total Hardness (grains per gallon)	2023	NA	10	4 to 20	11	6 to 19	9	6 to 15				
Total Hardness (ppm as CaCO ₃)	2023	NA	172	66 to 350	182	105 to 330	155	100 to 262				

The substances listed above do not have a direct impact on the health of consumers. These commonly requested constituents are provided for informational purposes only. Some substances may have a Secondary Maximum Contaminant Level (SMCL), a non-mandatory water quality standard for parameters with no adverse health impacts. Levels above the SMCL may cause aesthetic, cosmetic, or technical effects.

Public **Notification**

IMPORTANT INFORMATION ABOUT YOUR DRINKING WATER

Availability of Monitoring Data for Unregulated Contaminants for Kentucky American Water

Unregulated contaminants are those for which the EPA has not established drinking water standards. The purpose of unregulated contaminant monitoring is to assist the EPA in determining the occurrence of unregulated contaminants in drinking water and whether future regulation is necessary. Every five years, the EPA issues a new list of no more than 30 unregulated contaminants to be monitored. In 2023 Kentucky American Water participated in the fifth round of the Unregulated Contaminant Monitoring Rule (UCMR 5). If you are interested in examining the results, please contact Bob Money at 859-268-6317 or 2300 Richmond Road, Lexington, KY. The table below provides information on the unregulated contaminants that were detected in the water system under the current round of monitoring.

This notice is being sent to you by Kentucky American Water.

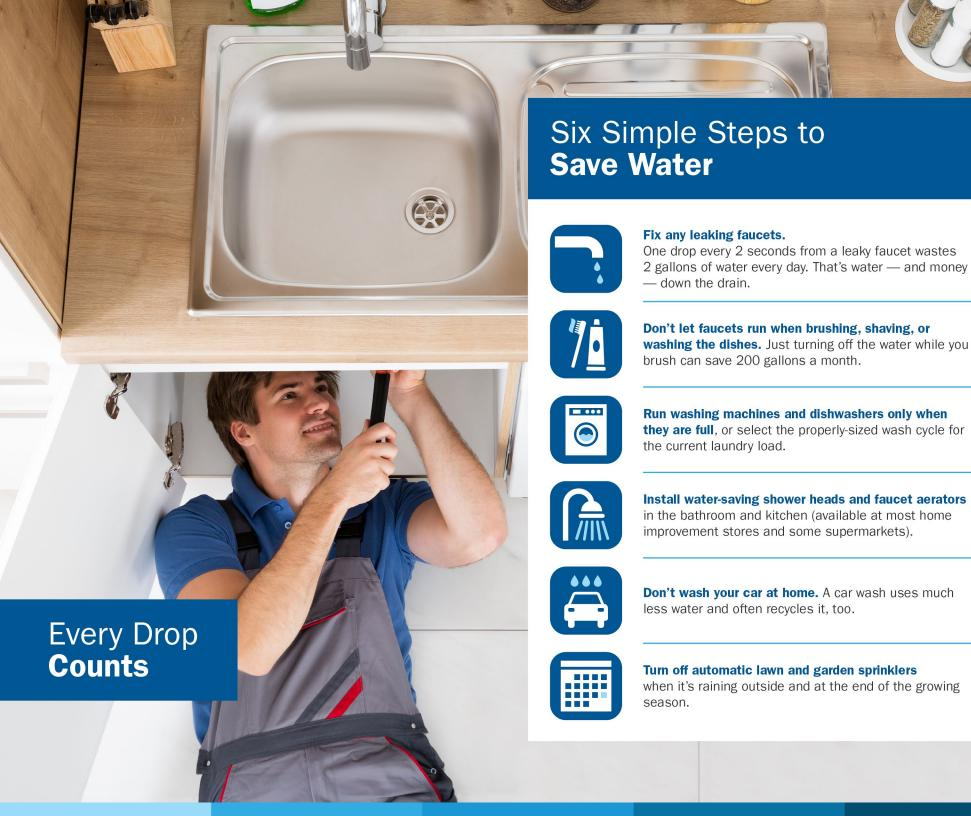
State Water System ID#: KY0340250

Date distributed: 5/1/2024

UNREGULATED CONTAMINANT MONITORING - Collected at the Treatment Plant | Proposed | Kentucky River | Richmond Road | Ric

Substance	Year	Proposed USEPA	•	Centucky Station		R	ichmond Statio		K	entucky Station		Typical Source
(with units)	Sampled	MCL	Average		Range	Ave	rage	Range	Avei	rage	Range	7
Perfluorooctanoic acid (PFOA) (ppt)	2023	4.0	N	ID	ND	N	D	ND	N	D	ND	
Perfluorooctanesulfonic acid (PFOS) (ppt)	2023	4.0	ND		ND	ND		ND	ND		ND	
Hexafluoropropylene oxide dimer acid (HFPO-DA) (GenX chemicals) (ppt)	2023		ND		ND	ND		ND	ND		ND	Manufactured chemicals;
Perfluorobutanesulfonic acid (PFBS) (ppt)	2023	1.0 Hazard Index	ND NA Hazard Index	ND	1.775	0.001 Hazard Index	0 to 3.6	ND	NA Hazard	ND	used in a wide range of consumer products and industrial applications including non-stick cookware, water-repellent clothing, stain resistant fabrics and carpets, cosmetics, firefighting	
Perfluorohexane sulfonic acid (PFHxS) (ppt)	2023	(unitless)		ND	ND		ND	ND	Index	ND		
Perfluorononanoic acid (PFNA) (ppt)	2023			ND	ND		ND	ND		ND		
1H,1H, 2H, 2H-perfluorooctane sulfonic acid (6:2FTS) (ppt)	2023	NA	Ν	ID	ND	ND		ND	4.3		ND to 11.1	foams, electroplating, and products that resist
perfluorobutanoic acid (PFBA) (ppt)	2023	NA	Ν	ID	ND	1	.3	ND to 5.2	ND		ND	grease, water, and oil.
perfluorohexanoic acid (PFHxA) (ppt)	2023	NA	N	ID	ND	N	D	ND	0.925		ND to 3.7	
perfluoropentanoic acid (PFPeA) (ppt)	2023	NA	N	ID	ND	0.8		ND to 3.2	2.375		ND to 5.2	
Lithium (ppb)	2023	NA	3.	75	ND to 15	N	D	ND	N	D	ND	Naturally occurring with multiple commercial uses

For more information on the U.S. EPA's proposed PFAS drinking water standards, including the Hazard Index, please visit https://www.epa.gov/pfas.
PFAS chemicals are unique, so two PFAS chemicals at the same level typically do not present the same risk. Therefore, you should not compare the results for one PFAS chemical against the results of another.

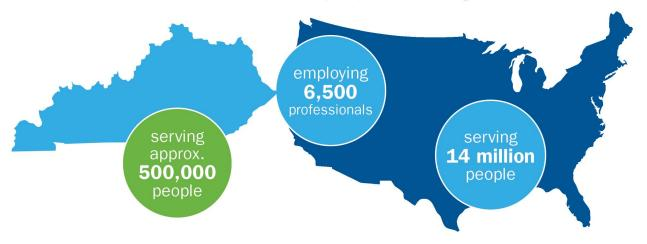




About Us

Kentucky American Water, a subsidiary of American Water, is the largest investor-owned water utility in the state, providing high-quality and reliable water and/or wastewater services to approximately half a million people. For more information, visit **kentuckyamwater.com** and follow us on Twitter, Facebook, Instagram and YouTube.

With a history dating back to 1886, **American Water (NYSE: AWK)** is the largest and most geographically diverse U.S. publicly traded water and wastewater utility company. The company employs approximately 6,500 dedicated professionals who provide regulated and regulated-like drinking water and wastewater services to an estimated 14 million people in 24 states. American Water provides safe, clean, affordable, and reliable water services to our customers to help keep their lives flowing.



KENTUCKY AMERICAN WATER FACTS AT A GLANCE

- COMMUNITIES SERVED
 Portions of 14 counties
- PEOPLE SERVED
 Approximately half a million (90.77% residential, 6.82% commercial, .02% industrial)
- **EMPLOYEES**Approximately 151
- TREATMENT FACILITIES

 Three surface water treatment facilities (average daily delivery is 40 million gallons per day (MGD); five wastewater plants (0.74 MGD permitted capacity)
- MILES OF PIPELINE
 2,333 miles of waterline and 27 miles of sewer pipe
- STORAGE AND TRANSMISSION
 26 water storage facilities
 18 water pumping stations
 19 wastewater pumping stations
- SOURCE OF SUPPLY
 98% surface water
 2% purchased water
- PARTNERSHIP FOR SAFE WATER AWARDS
 All 3 of our treatment plants have received Directors Awards from the Partnership for Safe Water

How to **Contact Us**

If you have any questions about this report, your drinking water, or service, please contact Kentucky American Water's Customer Service Center Monday to Friday, 7 a.m. to 7 p.m. at 1-800-678-6301.



WATER INFORMATION SOURCES

Kentucky American Water www.kentuckyamwater.com

Kentucky Division of Water

https://eec.ky.gov/Environmental-Protection/Water/Drinking/Pages/information-for-consumers.aspx

United States Environmental Protection Agency www.epa.gov/safewater

Safe Drinking Water Hotline 1-800-426-4791

Centers for Disease Control and Prevention https://www.cdc.gov/healthywater/

American Water Works Association: www.awwa.org

Water Quality Association www.wga.org

National Library of Medicine/National Institute of Health www.nlm.nih.gov/medlineplus/drinkingwater.html

This report contains important information about your drinking water. Translate it, or speak with someone who understands it at 1-800-678-6301.

This report contains important information about your drinking water. Translate it, or speak with someone who understands it at 1-800-678-6301.

Este informe contiene información muy importante sobre su agua potable. Tradúzcalo o hable con alguien que lo entienda bien al 1-800-678-6301.

Ntawm no yog ib co lus qhia tseem ceeb heev txog koj cov dej seb huv npaum li cas. Yog tias koj xav tau kev pab txhais cov lus qhia no, thov hu rau peb ntawm 1-800-678-6301.

這是關於您的水質的十分重要的資訊。如果您需要幫助翻譯此資訊 請致電 1-800-678-6301 與我們聯繫。

आपके पानी की गुणवत्ता के बारे में यह बहुत महत्वपूर्ण सूचना है। यदि इस सूचना के अनुवाद के लिए आपको सहायता की जरूरत हो, तो कृपया 1-800-678-6301 र हमें काल करें।

Это очень важная информация о качестве Вашей воды. Если Вам требуется перевод этой информации, позвоните нам по телефону 1-800-678-6301.

Ito ay isang napakahalagang impormasyon tungkol sa kalidad ng iyong tubig. Kung iyong kailangan ng tulong sa pagsalin ng impormasyon na ito, mangyaring tumawag sa amin sa 1-800-678-6301.

Đây là thông tin rất quan trọng về chất lượng nước của quý vị. Nếu quý vị cần thông dịch thông tin này, xin gọi chúng tôi theo số 1-800-678-6301.